

USER GUIDE FOR SYC PORTAL

INHERITANCE CERTIFICATE APPLICATION E-SERVICES FOR PUBLIC USERS

Syariah Court Detailed User Guide for

Inheritance Certificate Application Processes



Check Notifications

View Pending Tasks/What I Need To Do

Contents (click on the page numbers to go to the section)



Check who can share in the Estate of a deceased

	Inheritance Online Trial Calculator	Page 4
	My Account & Notifications	
My account		
	Login to SYC Portal for e-Services for the Public	Page 8
	Login to SYC Portal Inheritance eService using SingPass	<u>Page 10</u>
	Login to SYC Portal Inheritance eService using SYCPass	Page 12
	Apply for SYCPass	Page 14
	SYCPass - Reset Password	Page 16
	SYCPass - Forgot Password	<u>Page 18</u>
	Update Particulars	Page 20



Page 67

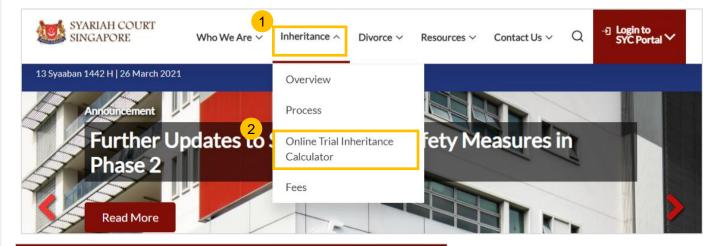
Page 69

Apply for Inheritance Certificate

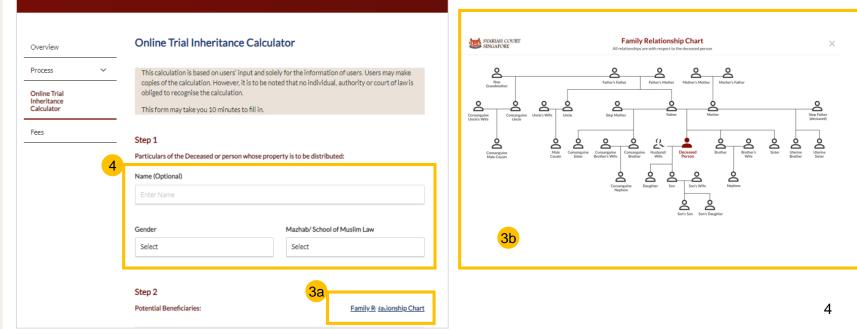
Inheritance Certificate Application Process

••	
Search for Inheritance Certificate	Page 24
Application for Inheritance Certificate	Page 26
Re-apply for New Inheritance Certificate (Re-apply with different set of facts)	<u>Page 33</u>
Revision of Inheritance Certificate (Death of beneficiary before final distribution of estate)	Page 43
Supporting Documents for Proof of Relationship	<u>Page 49</u>
Statutory Declaration	Page 51
Payment for Inheritance Certificate	Page 54
Extract of Inheritance Certificate	Page 58
Download Inheritance Certificate	<u>Page 61</u>
Dashboard	Page 63
View Draft Applications	Page 65

- Click <u>here</u> to navigate to the SYC Website.
- 2 Click on the downward arrow and click on Online Trial Inheritance Calculator.
- 3 To view/download the Family Relationship Chart, click on the link and the Chart is displayed.
- 4 Enter the Name(optional), **Gender** and **Mazhab/School of Muslim Law** of the Deceased.



Online Trial Inheritance Calculator



5 Click on '+' or '-' button to add or remove the number of each type of potential male and female beneficiaries

The number of potential beneficiaries added is displayed.

7 Click on Calculate.

6

Step 2 Potential Beneficiaries: Family Relationship Chart Potential Male Beneficiaries: 6 Son Nephew - 0 + 3 Brother's Son 5 Son's Son **Consanguine Nephew** 0 0 Half brother (same father)'s son Father Uncle 0 0 Father's Brother Father's Father **Consanguine Uncle** 0 0 Half uncle (same grandfather) Brother Male Cousin 0 + 0 **Consanguine Brother Consanguine Male** 0 0 Half brother (same Cousin father) Half cousin (same grandfather) Uterine Brother 0 Half brother (same mother)



Online Inheritance Calculator - Calculation Result:

The results obtained using this Online Trial Inheritance Calculator is automated based on a user's input only, and is provided solely for the user's preliminary information. It does not represent the certified opinion of the Syariah Court in respect of the deceased or generally. The final Beneficiaries and Shares specified in an Inheritance Certificate issued by the Syariah Court may differ from these results.

- On clicking **Calculate**, the Calculation result is displayed.
- 9 View **results table** to see Distribution Rule(s) and the shares for each beneficiary.
- 10 Click on **Back to Calculator** to navigate to calculation screen.
- 11 Click on **Save as PDF** to keep a copy of the results.

Particulars of the Deceased or person whose property is to be distributed:							
Full Name (As per NRIC)	ull Name (As per NRIC)						
Gender	Sender Mazhab/ School of Muslim Law						
Male Shafiee							
The estate of the person shall be divided into 3 (three) shares as follows:							

8

Beneficiary	Distribution Rule(s)	Shares
Son 1	Asobah	2
Daughter 1	Asobah Bilghair	1
Total		3

Please refer to the <u>Glossary</u> (PDF,92kb) for the meaning of the distribution rules appearing in the results from the Online Trial Inheritance Calculator.

The following family members are not entitled to any share of the deceased person's estate due to the existence of family members who are more closely related to the deceased or because nothing is left of the estate after it has been distributed among close relatives of the deceased:

Non-Beneficiary

9



12 Click on the **Glossary** link to view/download the PDF.

13 The meaning of different distribution rules is displayed in the PDF file.

Glossary:

13

Asobah Asobah bilghair Asobah maalghair Akdariya Universal heir by himself Universal heir through the existence of another Universal heir through the existence of a daughter/grand-daughter Exceptional calculation involving husband, mother, grandfather and sister Particulars of the Deceased or person whose property is to be distributed:

Full Name (As per NRIC)

Gender	Mazhab/ School of Muslim Law
Male	Shafiee

The estate of the person shall be divided into 3 (three) shares as follows:

Beneficiary	Distribution Rule(s)	Shares
Son 1	Asobah	2
Daughter 1	Asobah Bilghair	1
Total		3

Please refer to the <u>Glossary</u> (PDF,92kb) for the meaning of the distribution rules appearing in the results from the Online Trial Inheritance Calculator.

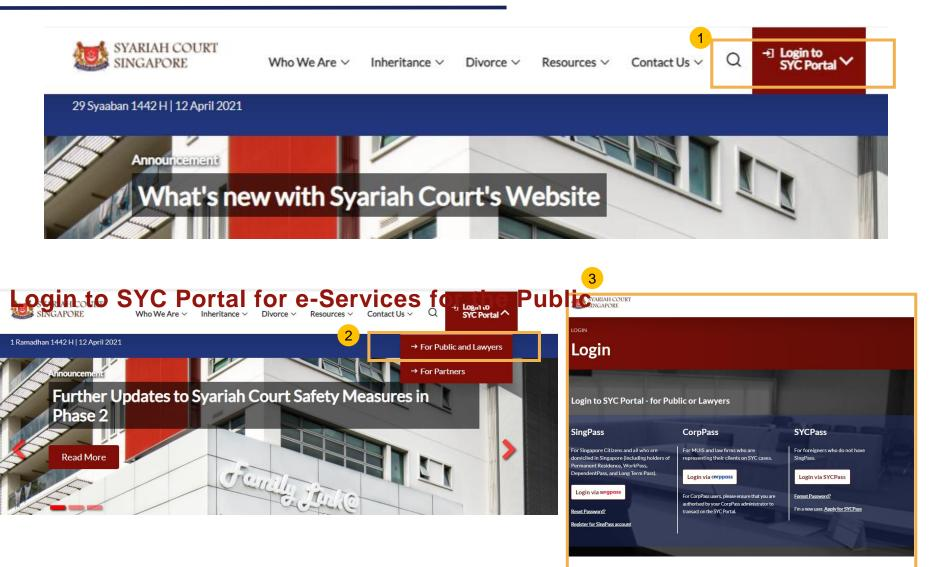
The following family members are not entitled to any share of the deceased person's estate due to the existence of family members who are more closely related to the deceased or because nothing is left of the estate after it has been distributed among close relatives of the deceased:

Non-Beneficiary

Login to SYC Portal for e-Services for the Public

Return to Contents

- On the Syariah Court website, click on Login to SYC Portal and the login types are displayed.
 - For Public and Lawyers
 - For Partners
- 2 To login to SYC Portal, Click on For Public and Lawyers.
- 3 On clicking For Public and Lawyers, you will be redirected to the Inheritance e-Service.

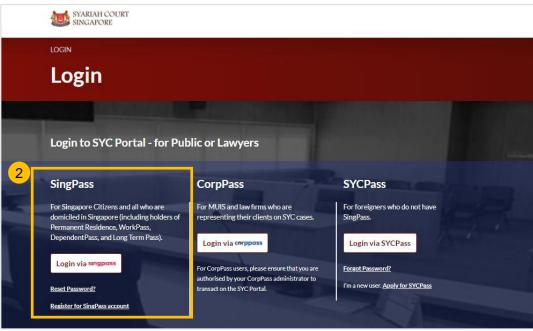


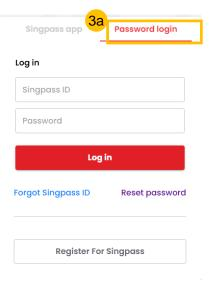
Login to SYC Portal Inheritance e-Services Using SingPass

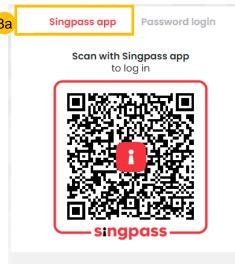
Login to SYC Portal for e-Services using SingPass

- Singaporeans, Permanent Residents and other individuals with SingPass, please use your individual SingPass. Foreigners without SingPass, please apply for and use SYCPass.
- 2 Click Login via SingPass. You will be redirected to the SingPass login page.
- On the SingPass login page, select either Password Login or SingPass app, whichever is applicable.
 - For Password login, enter your SingPass credentials and OTP for validation.
 - For SingPass app, a QR code will appear. Use the QR code to login with your SingPass app. On desktop devices, launch the SingPass application on a mobile device and scan the code. On mobile devices, tap the QR code to launch the SingPass application.
 - After successful login, you will be brought to your Dashboard for SYC e-Services.

4







Don't have Singpass app? Download now

Login to SYC Portal Inheritance e-Services Using SYCPass

Login to SYC Portal for e-Services using SYCPass

- 1 To login via SYCPass, please click on **Login via SYCPass**. You will be redirected to the SYCPass login page.
- Enter your SYCPass Login ID and password and click Login.
- A One Time Password (OTP) will be sent to your email. Key in the OTP to login and view the dashboard.
- 4 If the OTP has expired, click on Resend Token.
- 5 After successful login, you will be brought to your Dashboard for SYC e-Services.



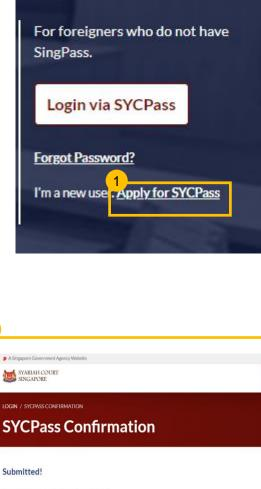
Apply for SYCPass

Apply for SYCPass

- 1 To apply for a SYCPass, click Apply for SYCPass under the SYCPass section. You will be redirected to the SYCPass application page.
- Fill in the required fields, type the Captcha code and click **Submit**. All fields in the application form are mandatory.

3

Upon successful registration, there will be a **SYCPass Confirmation** message with the **Application Reference Number** and **Submission Date**. You may now login to the SYC Portal using the Username and Password that has been sent to the email address provided in your application for SYCPass.

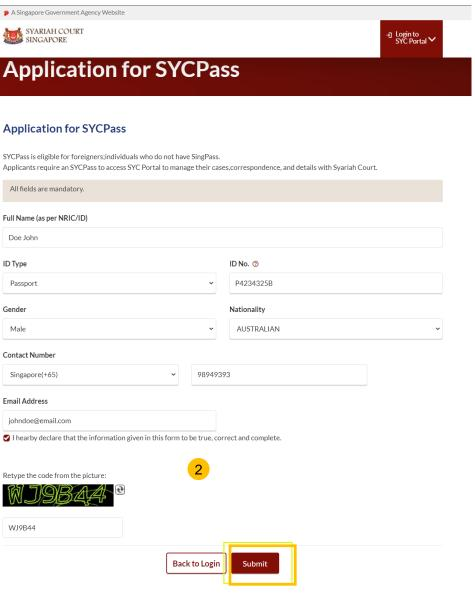


SYCPass

3

Your Application Refresce No.5YCP-1617606343 Submission Date: 05/04/2021 15:45 Your account has been created; You can access SYC Portal with the Login ID and Password that we have sent to: johndoe@email.com

Login to SYC Portal V



SYCPass - Reset Password

Apply for SYCPass - SYCPass Reset

1

When logging in for the first time with SYCPass, you will be prompted to reset your password. The new password must meet the all the conditions displayed on the screen.

2 Key in your new password at New Password and Confirm Password.

Click Reset Password.

4 Upon clicking **Reset Password**, you will be redirected to your Dashboard for SYC e-Services.

LOGIN / SYCPASS RESET

SYCPass Reset

Password Reset

- Your password must meet the following conditions:

- At least 12 characters; - Contain characters from at least two of the following four categories:

at least one Upper case (A - Z);

at least one Lower case (a - z);

. at least one number (0 - 9)

• at least one special character (! \$, #, %, etc.).

- Should not be the same as your login ID;

- Should not be a commonly used or expected password, for example, "password"; "P@ssword"; "Pass123" etc; and

- Should not be the same as any of the last three generations of passwords

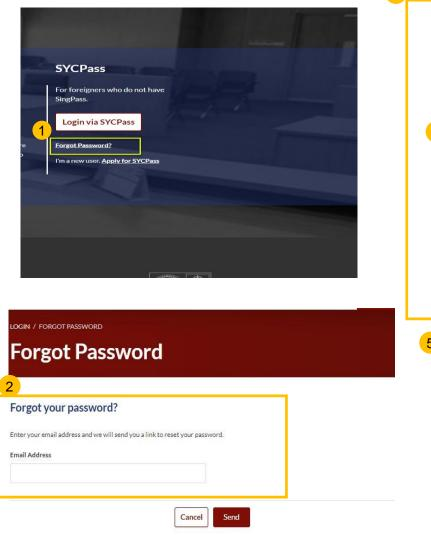
Enter and confirm your new password below to access your account.

ł	۹
onfirm Password	
	Ģ
	3
	Reset Passwo

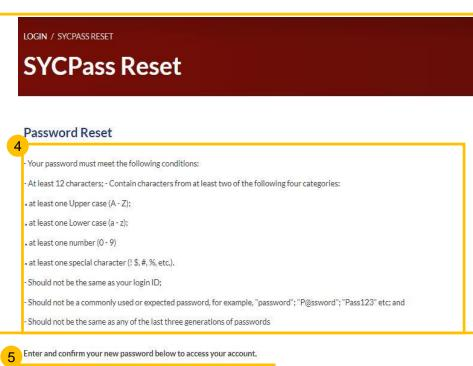
SYCPass - Forgot Password

SYCPass – Forgot Password

- 1 To reset your password, click **Forgot Password** under the SYCPass section of the login page.
- 2 You will be brought to the Forgot Password page. Enter your Email Address and click Send. A password reset link will be sent to your email address.
- After clicking on the link in your email, you will be redirected to the SYCPass Reset page.
- 4 The new password must meet all the conditions displayed on the screen.
- 5 Key in your **New Password** and retype to **Confirm Password.** Click **Reset Password**.



3



1	9
Confirm Password	
	(



Update Particulars

Update Particulars

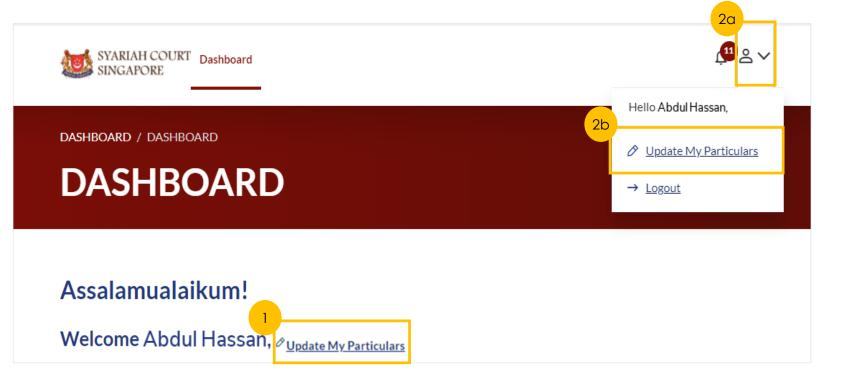
For first time and existing users with changes to their contact details, you may update your particulars in the SYC Portal.

2 There are two ways to update your user profile.

(a) Click on **Update My Particulars** on your Dashboard.

Or

(b) Click on the downward arrow beside the profile icon, which is next to the bell, at the top-right hand side of any of the pages in the e-Services and select **Update My Particulars**.



Update Particulars for users logging in with SingPass

*Note: Please note that all fields are mandatory requirements in Update Particulars, unless otherwise stated.

- For users with SingPass login, greyed out fields cannot be updated as the information is prepopulated from MyInfo.
- 2 Enter the postal code for the Residential Address and click on **Retrieve Address** to auto populate the Blk/House No. and Street name fields. Complete all other fields.
- If the Mailing Address and Residential Address are different, slide the slider to left.

4

The **Save** button will be enabled when all mandatory fields are completed. Click **Save** to update your particulars. You will then be redirected to your Dashboard.

Di Yupe Di No. Di No. No. Kad Pengenalan. SG PINK Spiel2353B Cittandala Nationality Karakyatan Singapore Citizen Singapore Citizen SinGAPORE CITIZEN Det of firth Gender Tarikh Lahir Jartina O do'10/1986 Male Highest Education Qualification Karakyatan Pieze Select. Resc Highest Education Qualification Karakyatan Pieze Select. Pi	DASHBOARD / UPDATE MY PARTICULARS	lars	Location Lokasi Overseas	
Tail Name (speer ID No.) Allas (Optional) Nama Pendu (speer ID No.) Allas (Optional) Nama Pendu (speer ID No.) Sub (Alka ad) TAI CHONG HO SUIL (Alka ad) ID Type ID No. Ising ID No. Kad Pengenalan. SG PINK SP8323318 Citizenship Nationality Kerava ganegaraan SINGAPORE CITIZEH Date of Binh Gender Jass (Alka See Citizenship Nationality Kerava ganegaraan Singapore Citizen Singapore Citizen Singapore Citizen Date of Binh Gender Jass See Citizenship Natie Kerava ganegaraan Singapore Citizen Bingapore Citizen Male Bass Highert Education Qualification Kerava ganegaraan Kerava ganegaraan Singapore Citizen Male Rese Bass Highert Education Qualification Kerava ganegaraan Rese Select Singapore Citizen Rese Select Bingapore Citizen Singapore Citi	1		Postal Code Postad	
Di Yope Di No. UD Yoe No. Kad Pengenalan. SG PINK SGE 2333B Citkonship Nationality Kerakyatan Singapore Citizen Singapore Citizen SinGAPORE CITIZEN De de of birth Gender Tatikh Lahir Jantina O do 10/1988 Male Race Highest Education Qualification Racionalis Residential Address Cotal Piesa Select.				55
Jenis ID No. Kad Pengenalan. SG PINK S992331B Citizenahip Nationality' Kervarganegaraan SINGAPORE CITIZEN Date of birth Gender Tarikh Lahir Jantina © 0x/10/1998 Male Kervarganegaraan Male Male Citizenahip Kervarganegaraan Male Bangsa Highest Education Qualification Kelayakan PendidikanTertinggi CHINESE Piese Select.	TAN CHONG HO	SUN CHENG HO JOSHUA		Unit. No. No. Unit
SG PINK SP8123318 Nationality Kevarganegaraan SINGAPORE CITZEN Cender Jartina Male Male Male Male Maling Address Resce Bangsa Mighest Education Qualification Kelayakan Pendidikan Tertinggi Pactaine Address Resce Male Male Male Maling Address Resce Resce Resce Resce Resce Resce Resce Resce Resce Resce Resce Resce Resce Resce Resce Resce Resce Resce Resce Resce R			92A Enter Text	192
Citizenship Nationality Kerakyatan Kewarganegaraan Singapore Citizen Singapore Citizen Cender Jantina Cender Jantina Cender Jantina Male <	SG PINK	 ✓ 59812351B 		
Singapore Clitzen SINGAPORE CITIZEN Date of Birth Gender Jantina Jantina 0 0/10/1988 Male Highest Education Qualification Kelavakan Pendidikan Tertinggi Chiness Please Select. Residential Address Interse Please Select. Address Interse Interse Partial Code Postaion Please Address Partial Code Postaion Please Addrese Partial Code Partial Code<			Building Name (Optional)	
Tarikh Lahir Jantia Male Male Bangsa Highest Education Qualification Kelayakan Pendidikan Tertingsi Same as Residential Address Resce Resce Please Select. Residential Address Location Location <td>Singapore Citizen</td> <td>➤ SINGAPORE CITIZEN</td> <td></td> <td></td>	Singapore Citizen	➤ SINGAPORE CITIZEN		
Race Bangsa CHINESE Please Select. Please Select. Please Select. Please Select. Please Select. Singapore(+65) 91743432 91743432 Postal Code Postal Code Persinano Address Persinano Address <				
Race Highest Education Qualification Bangsa Kelayakan Pendidikan Tertinggi CHINESE Please Select. Residential Address Location Lokasi Overseas Postal Code Poskod Posko	Ci 06/10/1988	Male	Mailing Address	
CHINESE Please Select Singapore(+65) Please Select Please Selec			Same as Residential Address	
Residential Address Location Location Location Overseas Poskid Code Poskid Code Poskid Code Poskid Co	CHINESE	✓ Please Select	×	
Location Lokasi Overseas Postal Code Postal Code Postal Code Email Address Postal Code email@email.com				
Local Overseas Postal Code Postod Postod Postod Postod Postod Postod Postod Postod Postod Postod Postod Postod Po	Residential Address		Singapore(+65) v 91743432	
Postal Code Poskod Poskod Postiaus Address Alamatemel 4				
Postal Code Alamatemel Poskod Postoinun Addresse	Overseas			
email@email.com 4			Alamat emel	
042070	642698	Retrieve Address	email@email.com	

Update Particulars for users logging in with SYCPass

Retrieve Address

Cancel

Save

Unit. No

No. Unit

192

*Note: Please note that all fields are mandatory requirements in Update Particulars, unless otherwise stated.

5

- 5 For users with SYCPass login, all fields are editable.
- 6 Enter the postal code for the Residential Address and click on Retrieve Address to auto populate the address.
- 7 If the Mailing Address and Residential Address are different, slide the slider to left.
- 8 Upon filling all the mandatory fields, the Save button will be enabled.
- 9 Once the necessary updates are done, click Save at the bottom of the form.
- 10 Once the changes have been saved, you will be re-directed to your Dashboard.

lars Alias (Optional)		Location Lokasi Overseas Postal Code Poskod	
Alias (Optional)			
		101092	
Alias (Jika ada) Type here		Bik/House No. No. Blok/No. Rumah	Level No. No. Aras
ID No.		92A	Enter T
* T0125412F		Street Name Nama Jalan	
Nationality Kewarganegaraan		TELOK BLANGAH STREET 31 Building Name (Optional)	
✓ JAPANESE			
Gender Jantina Male Highest Education Qualification Kelayakan Pendidikan Tertinggi		7 Mailing Address Same as Residential Address	
♥ Please Select.	*	Contact Details	
		Handphone Telefon bimbit Singapore(+65) 9174 Home (Optional) Rumah(Jika ada) Singapore(+65) 8454 Email Address Alamat emel email@email.com	
		Type here ID No. No. Kad Pengenalan. T0125412F Nationality Kewarganegaraan JAPANESE Gender Jantina Male Highest Education Qualification Kelayakan PendidikanTertinggi	Ingehere ID No. No. Kide Pengenalan. V T0125412F Nationality Kewarganggaraan JABANESE Sender Jantia Male Highest Education Qualification Kelayakan PendidikanTertinggi Please Select. V Please Select. V Indice Mailing Address Highest Education Qualification Kelayakan PendidikanTertinggi Same as Residential Address Handphone Telefon bimbit Singapore(+65) 9174 Home (Optional) Rumah(Jita ada) Singapore(+65) 8454 Email Address Alamat emel

Search for Inheritance Certificate

Search for Inheritance Certificate

Return to Contents

For New Applications/ Reapplications/ Extracts, you will need to conduct a Search for Inheritance Certificate first.

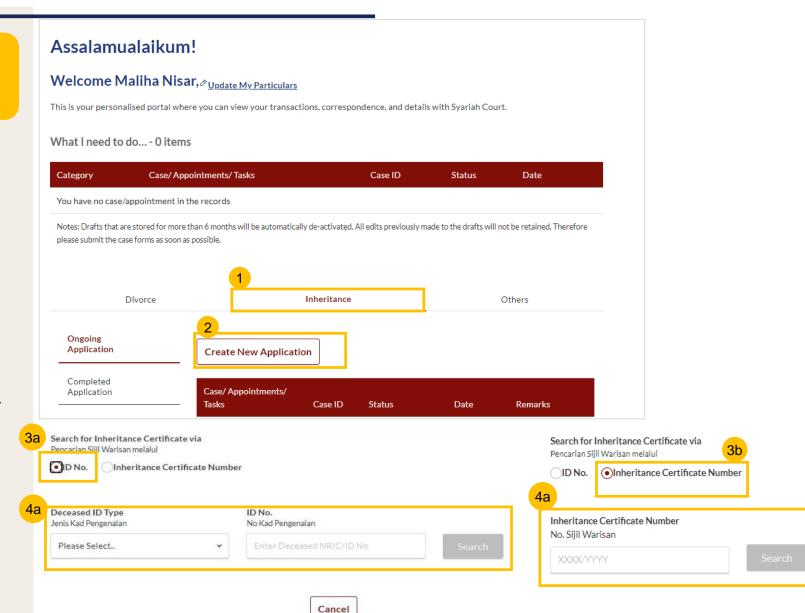
Select the **Inheritance** tab on your Dashboard.

Click on Create New Application.

3

Select the ID Type and fill in the ID No. or enter the Inheritance Certificate Number to search for any existing Inheritance Certificate.

4 Upon entering the ID Type and ID No./Inheritance Certificate Number, the Search button is enabled. Click on Search to view search results.

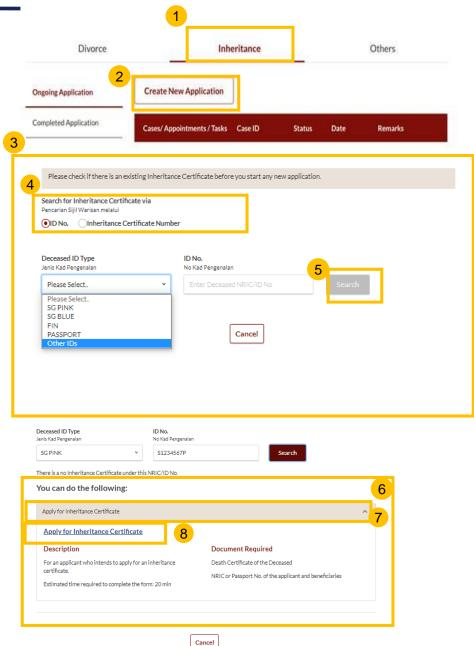


Application for Inheritance Certificate

Return to Contents

Application for Inheritance Certificate

- 1 For Inheritance Certificate related applications, appointments and tasks, navigate to the **Inheritance** tab on your Dashboard.
- 2 To create an application for Inheritance Certificate, under Inheritance Tab, click on **Create New Application**.
- **3** Create New Application page is displayed.
- Search for any existing Inheritance Certificate by the ID No of the deceased or Inheritance Certificate Number of a previously issued Certificate.
- 5 Upon entering the **ID No./Inheritance Certificate No.** the **Search** button is enabled. Click on **Search** to view search results.
- 6 Results page is displayed along with the available actions in the "You can do the following" section.
- Click on the arrow for "Apply for Inheritance certificate" and the link to Apply for Inheritance Certificate along with the Description and Documents Required appear.
 - 3 Click on Apply for Inheritance Certificate.



Application for Inheritance Certificate

Return to Contents

- Upon clicking **Apply for Inheritance Certificate** the **Important Notes** page is displayed.
- Read through the Important Notes.
- 11 Click on the links for Privacy Statement, Terms of Use, FAQ on Faraidh and Faraidh The Islamic Law of Inheritance to read each item.

Tick on the checkboxes to agree to the **Privacy Statement** and **Terms of Use** and to indicate your understanding of Faraid.

² To proceed and create application for inheritance certificate, click on **Agree and Proceed**.

3 To cancel and go back to Dashboard, click on **Back to Dashboard**.

INHERITANCE E-SERVICES / APPLICATION FOR INHERITANCE CERTIFICATE

Application for Inheritance Certificate

Important Notes

- 1. This service will take you approximately 20 minutes to complete.
- 2. Please note that the Inheritance Certificate is required for any proceedings relating to the administration or distribution of the estate of a deceased person whose estate is to be distributed according to the Muslim Law.
- 3. Your will need to be at least 18 years old to apply for an inheritance certificate.
- 4. Please ensure you have the following documents:
 - \cdot The Death Certificate of the Deceased
 - The NRIC or Passport No. of the applicant and beneficiaries
- 5. Your application will be processed within X working days.

I have read and agreed to the Privacy Statement and Terms of Use.
 I have read and understood the FAQ on Faraid C and Faraidh - The Islamic Law of Inheritance (English - PDF, 7.37Mb)
 12
 Back to Dashboard

Application for Inheritance Certificate – Deceased Section

14	 The application form for Inheritance Certificate has three sections to be filled in: a) Deceased Person; b) Applicant; and c) Potential beneficiaries. Section A (Deceased Person)	B.A C.P	Deceased Person	 All fields are mandatory unless otherwise state You can save the form as draft copy for future: <u>Inheritance User Guide *placeholder</u>(PDF)XX Complete Incomplete Full Name (as in Death Certificate) © Nama Penuh (seperti di Sijil Kematian) Enter Text Full Name to be Printed on Inheritance Certificate Nama Penuh untuk dicetak di Sijil Warisan 	completion (B)
15	Fill in all particulars of Deceased Person.			Enter Text	
16	Click Choose File or 'drag and drop' a soft copy to upload Deceased's Death Certificate.			ID Type Jenis Kad Pengenalan Please Select	ID No. (*) No Kad Pengenalan. Enter Text
17	Deceased's Death Certificate is a mandatory supporting document. Please attach all necessary documents to avoid delay in processing.			Citizenship Kerakyatan Please Select. ~ Date of Death Tarikh kematian si mati	Nationality Kewarganegaraan Please Select. ~ Gender Jantina
18	Upon filling all the mandatory fields, a green tick will appear for Section A in the vertical tab.			Mazhab / School of Muslim Law (*) Mazhab Please Select. *	Plesse Select. v
19	A Deceased Person and the section B (Applicant).			Please upload the Deceased's Death Certificate Drag and drop your document here	Choose File
				Up to a maximum file size of 10MB. File type must be contain invalid characters # % & * : < > ?/{}.	19 Next: B. Applicant
				Save as Draft	Preview

Application for Inheritance Certificate

1

– Applicant Section (SingPass Users)

- Fill in all Applicant details. For Applicants using SingPass, greyed out fields cannot be updated as this information is prepopulated from MyInfo.
 - Based on the "Relationship with deceased" selected from the dropdown, the supporting documents required are displayed. Refer to the Proof of Relationship table for the mandatory supporting documents required based on your "Relationship with deceased".
- Click Choose File or 'drag and 22 drop' a soft copy to attach supporting documents. You may attach multiple documents but only one file at a time.
 - Click on **NEXT** to proceed to Section C (Potential Beneficiaries).

			Status: Draft				
1 Apply for Inheritance Certificate	2 Preview	3 Declare & Submit	4 Complete	20	Residential Address		
	20			Lo Lo	ocation _{okasi}		
A. Deceased Person	 All fields are mandatory unless otherwise state You can save the form as draft copy for future 				Overseas		
B. Applicant	Inheritance User Guide *placeholder(PDF,XXI			Po	oskod 652289	Ret	rieve Address
C. Potential	Complete 🕕 Incomplete			L	032209		
Beneficiaries	Full Name (as per ID No.) ⑦ Nama Penuh (seperti di Kad Pengenalan)			N	Ilk/House No. lo. Blok/No. Rumah 289C	Level No. No. Aras	Unit. No. No. Unit 112
	TAN MING HENG TERENCE				treet Name Jama Jalan		
	Full Name to be Printed on Inheritance Certificate Nama Penuh untuk dicetak di Sijil Warisan			В	BUKIT BATOK STREET 25		
	TAN MING HENG TERENCE				lama Bangunan (Jika ada) NATURE VIEW		
21a	à				Contact Details Iandphone		
	Relationship with Deceased Hubungan dengan si mati	Date of Birth Tarikh Lahir			elefon bimbit Belgium(+32) ×	12345	
	Please Select 🗸	8			mail Address Iamat emel		
	ID Type Jenis ID	ID No. ⑦ No. Kad Pengenalan.			newp@gmail.com		
21b	SG PINK 🗸	59812388A		-			<u>23</u>
210	Please upload the supporting documents				Previous: A. Deceased Person		Next: >
22	Drag and drop your document here		Choose File			Save as Draft Pr	review
	Up to a maximum file size of 10MB. File type must be contain invalid characters # % & " : < > ? /{ }.	e.pdf, .jpeg,.jpg, .png, .doc,.docx. File	name cannot	L			

Application for Inheritance Certificate - Applicant Section (SYCPass Users)

Return to Contents

- Fill in all Applicant details. 24 For Applicants using SYCPass, all fields are editable and can be updated.
 - Based on the "Relationship with deceased" selected from the dropdown, the supporting documents required are displayed. Refer to the Proof of Relationship table for the mandatory supporting documents required based on your "Relationship with deceased".
- 26

27

25

Click Choose File or 'drag and drop' a soft copy to attach supporting documents. You may attach multiple documents but only one file at a time.

Click on **NEXT** to proceed to Section C (Beneficiaries).

1 Apply for Inheritance Certificate	2 Preview 3 Declare & Submit 4 Complete]	24
A. Deceased Person	 All fields are mandatory unless otherwise stated. You can save the form as draft copy for future completion Inheritance User Guide *placeholder(PDF,XXB) 		
C. Potential Beneficiaries	Complete Incomplete		
	Nama Penuh (seperti di Kad Pengenalan) ABBAS ALI		
	Full Name to be Printed on Inheritance Certificate Nama Penuh untuk dicetak di Sijil Warisan		
	ABBAS ALI		
25	Relationship with Deceased Date of Birth Hubungan dengan si mati Tarikh Lahir Please Select		
	ID Type ID No. 🔊 Jenis ID No. Kad Pengenalan.		
26	PASSPORT A1234567B Please upload the supporting documents		
	Drag and drop your document here Choose File		
L	Up to a maximum file size of 10MB. File type must be .pdf, .jpeg.,jpg, .png, .doc,.docx. Filename cannot contain invalid characters # % & * : < > ?/{ }.		
	Residential Address Location Locasi		
	Overseas		
	Postal Code Poskod		

Residential Address			
Location Lokasi			
Local Overseas			
Postal Code Poskod			
652289		Retrieve Addro	255
Bik/House No. No. Biok/No. Rumah	Level No. No. Aras		U nit. No. No. Unit
289C	11		112
Street Name Nama Jalan			
BUKIT BATOK STREET 25			
Building Name (Optional) Nama Bangunan (Jika ada)			
NATURE VIEW			
Contact Details Handphone Telefon bimbit Belgium(+32) *	12345		
Email Address Alamat emel			
newp@gmail.com			
			27
			Next: 🔪
Previous: A. Deceased Person		C. Po	otential Beneficiaries 💙

Application for Inheritance Certificate - Potential Beneficiaries

2

- 28 Click on Add Potential Beneficiary.
- A pop up box to add potential beneficiary details is displayed. Fill in the required potential beneficiary details.
- 30 Upon filling all mandatory fields, the **Save** button is enabled. Update the potential beneficiary details and click on **Save**.
- 31 On adding one or more potential beneficiaries, the record is displayed in the Potential Beneficiaries table and the **Preview** button is enabled.

A. Deceased Person		All fields are mandatory unless oth You can save the form as draft copy Inheritance User Guide *placeholo I Complete I Incomplete	y for future completion	n		
C. Potential Beneficiaries		e add Potential Beneficiaries in the	e following table:		Family Relation:	<u>ship Chart</u>
31	S/N	Relationship with Deceased	Full Name	ID Type	NRIC/ID No.	
	1	Son's Son	JUNAID RAZA	SG PINK	S2376173Y	:
	Add	Potential Beneficiary				
		Previous: B. Applicant Sav	e as Draft Pr	31b eview		

	Save as Draft Preview	
eficiary		×
eased		
~	·	
		/
	ID No. ⑦ No. Kad Pengenalan.	
,	Enter Text	
	o.)	eficiary eased

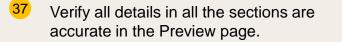
Application for Inheritance Certificate – Potential Beneficiaries

- 32 Click on the three dots at the end of the row to Edit or Delete an existing potential beneficiary.
- 33 Upon clicking **Edit**, the Edit Potential Beneficiary pop up box is displayed.
- 34 Edit the potential beneficiary details and click on **Save**.
- 35 On clicking **Delete**, the potential beneficiary's details will be deleted from the table.
- 36 Click on **Preview**.

				33
Relationship with Deceased Hubungan dengan si mati				
Son's Son	~			
Full Name (as per ID No.) ③ Nama Penuh (seperti di Kad Pengenalan)				
JUNAID RAZA				
JUNAID RAZA ABDUL		No. ③ . Kad Pengenalan.	<i>i</i>	
SG PINK		52376173Y		

1 Apply for Inheritance Certificate	2 Preview	3 Declare	: & Submit	S
A. Deceased Person B. Applicant C. Potential	 All fields are mandatory unle You can save the form as dra Inheritance User Guide *pla Complete 1 Incomplete 	aft copy for future completion aceholder(PDF,XXB)	n	
C. Potential Beneficiaries	Please add Potential Beneficiarie	s in the following table:		Family Relation
	S/N Relationship with Decea		ID Type SG PINK	NRIC/ID No.
	1 Son's Son Add Potential Beneficiary	<u>JUNAID RAZA</u>		Edit 35 Delete
	Dentieure			
	Previous: B. Applicant	36		
		Save as Draft Pr	eview	

Application for Inheritance Certificate – Potential Beneficiaries



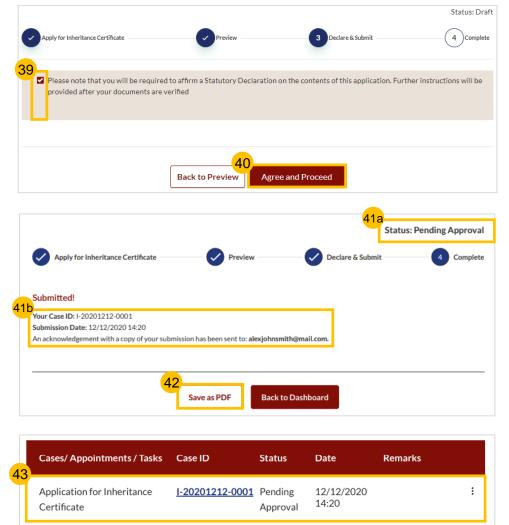
- 38 Click on Submit.
- 39 Read the declaration and tick the checkbox.
- 40 Click on Agree and Proceed.
- 41 Inheritance Certificate Application submission screen will display:
 - Status of application
 - Your Case ID
 - Submission Date
 - Your registered email address to which a copy of your application will be sent.
- 42 To download a PDF copy of your application, click on Save as PDF.
- 43 Your application details will be displayed on your Dashboard.

Next steps:

- <u>Statutory Declaration</u>
- <u>'Payment for Inheritance Certificate</u>'

Potential Beneficiary #1		
Relationship with Deceased Hubungan dengan si mati		
Brother		
Full Name (as per ID No.)		
Nama Penuh (seperti di Kad Pengenalan) PUTRA JAMAL BIN DANISH		
PUTRA JAMAL BIN DANISH		
Full Name to be Printed on Inheritance Certificate		
Nama Penuh untuk dicetak di Sijil Warisan		
PUTRA JAMAL BIN DANISH		
ID Type	ID No.	
Jenis ID	No. Kad Pengenalan.	
SG PINK	S1234567Y	
Potential Female Beneficiaries (Total 1)		
Fotential Female Beneficiaries (10tal 1)		
Potential Beneficiary #1		
Relationship with Deceased Hubungan dengan si mati		
Daughter		
Full Name (as per ID No.) Nama Penuh (seperti di Kad Pengenalan)		
NOORIYA SIDDIQUI		
~		
Full Name to be Printed on Inheritance Certificate		
Nama Penuh untuk dicetak di Sijil Warisan NOORIYA SIDDIQUI		
NOOKINABDDIQUI		
ID Туре	ID No.	
Jenis ID	No. Kad Pengenalan.	
SG PINK	S1234565U	

Back to Edit



Re-apply for New Inheritance Certificate (Re-apply with different set of facts)

Re-apply for New Inheritance Certificate (for the same deceased with a Return to Contents different set of facts)

				Please che	eck if there is an existing Inheritance Certificate before you st	art any new application.	
	Follow steps 1 to 4 of <u>Search</u>	SYARIAH COURT Dashboard SINGAPORE		Pencarian Sijil	nheritance Certificate via Warisan melalui Inheritance Certificate Number		
	for Inheritance Certificate	Create New Appli	cation	Deceased ID	~		
5	Select the Inheritance Certificate from the search results.	Please check if there is an existing Inheritance Certific Search for Inheritance Certificate via Pencirian Sijii Warisan melalul	ate before you start any new application.	Jenis Kad Peng Other IDs There is an In	genalan No Kad Pengenalan S1265376867867867 nheritance Certificate under this NRIC/ID No.	7576A Search	
6	On selecting a record, the Preview button is displayed. Click on Preview .		Pengenalan 5376867867887576A Search	1 Search Res	lect the Inheritance Certificate that you would li sults "Deceased NRIC/ID No.:S1265376867867887576A" heritance Certificate Number	ike to preview: Date of Issuance	
7	Click on Apply for Inheritance Certificate drop-down bar.	There is an Inheritance Certificate under this NRIC/ID N Please select the Inheritance Certificate tha Second Devide Thermodynamic and NRICAD No. 51456327872 Inheritance Certificate Number	t you would like to preview:	022	28/2021	19/03/2021	
8	Click on Apply for Inheritance Certificate.	0228/2021	0440013504760		Cancel	Preview	
9	Click on Continue to Apply for 7 Inheritance Certificate.	With this inheritance certificate, you can: Apply for Inheritance Certificate		^			×
		Apply for Inheritance Certificate Description For an applicant who intends to apply for an inherit certificate. Estimated time required to complete the form: 201	NRIC or Passport No. of the app		original inheritance certificate is now deceased all oth	te for the same deceased with different set of facts. If one of the beneficiaries in the her facts are same, please apply for <u>Revision of Inheritance Certificate</u> . Continue to Apply for Inheritance Certificate	
		Apply for Extract of Inheritance Certificate	****	~			
		Apply for Revision of Inheritance Certificate		~			

Re-apply for New Inheritance Certificate (for the same deceased with a Return to Contents different set of facts)

10 Read through **Important Notes**.

11

Click on the links for Privacy Statement, Terms of Use, FAQ on Faraidh and Faraidh – The Islamic Law of Inheritance to read each item.

Tick on the checkboxes to agree to the **Privacy Statement** and **Terms of Use** and to indicate your understanding of Faraid.

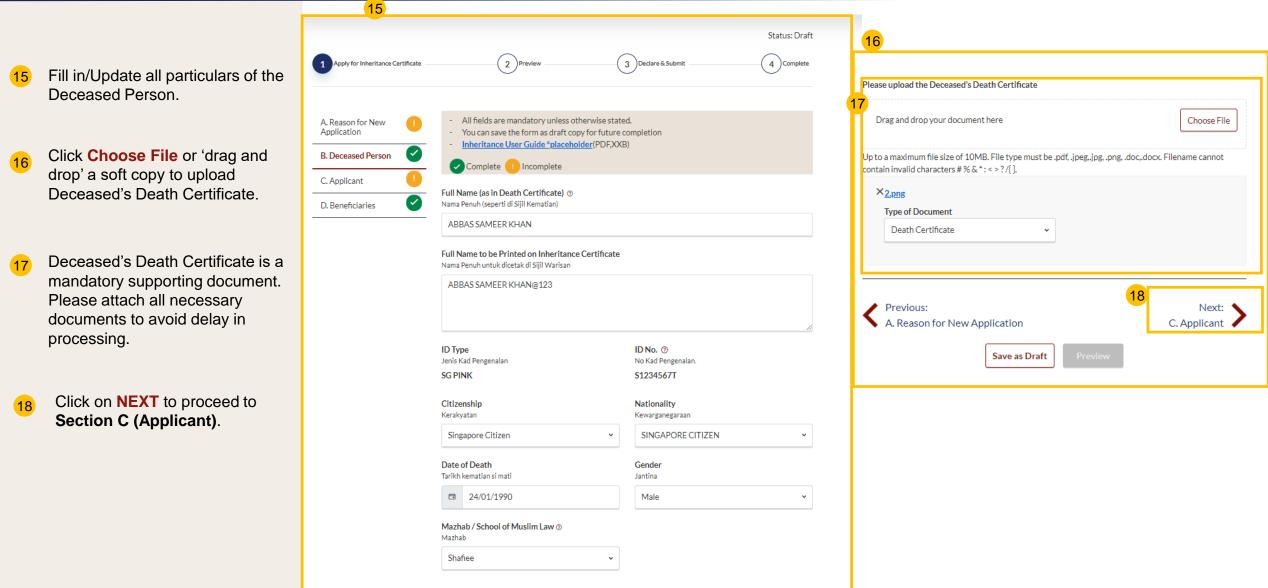
12 Click on Agree and Proceed.

- 13 Fill in Reason for new application.
- Click on NEXT to proceed to Section B (Deceased Person).

Important N	
2. Please note that the Ir	<i>r</i> ou approximately 20 minutes to complete. heritance Certificate is required for any proceedings relating to the administration or distribution of the es whose estate is to be distributed according to the Muslim Law.
3. Your will need to be at	least 18 years old to apply for an inheritance certificate.
• The Death Certificate	e of the Deceased
	t No. of the applicant and beneficiaries e processed within X working days.
	he <mark>Privacy Statement</mark> and <u>Terms of Use</u> . d the <u>FAQ on Faraid</u> 앱 and <u>Faraidh - The Islamic Law of Inheritance</u> (English - PDF, 7.37Mb)
	Back to Dashboard Agree and Proceed
1 Apply for Inheritance Ce	rtificate 2 Preview 3 Declare & Submit 4 C
	rtificate 2 Preview 3 Declare & Submit 4 C
Apply for Inheritance Ce A. Reason for New Application	All fields are mandatory unless otherwise stated. You can save the form as draft copy for future completion.
A. Reason for New	All fields are mandatory unless otherwise stated.
A. Reason for New Application B. Deceased Person	All fields are mandatory unless otherwise stated. You can save the form as draft copy for future completion. Inheritance User Guide *placeholder (3 (PDF, XXkb) Omplete
A. Reason for New Application	All fields are mandatory unless otherwise stated. You can save the form as draft copy for future completion. Inheritance User Guide *placeholder (© (PDF, XXkb) Complete Reason for new application
A. Reason for New Application B. Deceased Person	All fields are mandatory unless otherwise stated. You can save the form as draft copy for future completion. Inheritance User Guide *placeholder (3 (PDF, XXkb) Omplete
A. Reason for New Application B. Deceased Person C. Applicant	All fields are mandatory unless otherwise stated. You can save the form as draft copy for future completion. Inheritance User Guide *placeholder (© (PDF, XXkb) Complete Reason for new application
A. Reason for New Application B. Deceased Person C. Applicant	All fields are mandatory unless otherwise stated. You can save the form as draft copy for future completion. Inheritance User Guide *placeholder (© (PDF, XXkb) Complete Reason for new application
A. Reason for New Application B. Deceased Person C. Applicant	All fields are mandatory unless otherwise stated. You can save the form as draft copy for future completion. Inheritance User Guide *placeholder (© (PDF, XXkb) Complete Reason for new application

Save as Draft

Re-apply for New Inheritance Certificate (for the same deceased with a Return to Contents different set of facts)



Re-apply for New Inheritance Certificate (for the same deceased with a Return to Contents different set of facts)

- Fill in all Applicant details. 19 For Applicants using SingPass, greved out fields cannot be updated as this information is prepopulated from MyInfo.
- Based on the "Relationship with 20 deceased" selected from the dropdown, the supporting documents required are displayed.

- Refer to the Proof of Relationship 21 table for the mandatory supporting documents required based on your "Relationship with deceased".
- Click Choose File or 'drag and 22 drop' a soft copy to attach supporting documents. You may attach multiple documents but only one file at a time.

Click on **NEXT** to proceed to Section D (Potential **Beneficiaries)**.

23

19 Apply for Inheritance Certificate	2 Preview	Status: Draft 3 Declare & Submit 4 Complete
A. Reason for New Application S. Deceased Person C. Applicant I	All fields are mandatory unless otherwise st. You can save the form as draft copy for futur <u>Inheritance User Guide *placeholder</u> (PDF,X Complete	e completion
D. Beneficiaries	Full Name (as per ID No.) ① Nama Penuh (seperti di Kad Pengenalan) TAN MING HENG TERENCE	
	Full Name to be Printed on Inheritance Certificat Nama Penuh untuk dicetak di Sijil Warisan TAN MING HENG TERENCE	e
20	Relationship with Deceased Hubungan dengan si mati Please Select ~	Date of Birth Tarikh Lahir
L	ID Type Jenis ID SG PINK ~	ID No. No. Kad Pengenalan. S9812388A
22	Please upload the supporting documents	
	Drag and drop your document here	Choose File
	Up to a maximum file size of 10MB. File type must	be .pdf, .jpegjpg, .png, .doc,.docx. Filename cannot

652289		Retrieve Address	
Blk/House No. No. Blok/No. Rumah	Level No. No. Aras	Unit. No. No. Unit	
289C	11	112	
Street Name Nama Jalan			
BUKIT BATOK STREET 25			
Building Name (Optional) Nama Bangunan (Jika ada) NATURE VIEW			
Handphone			
Handphone	12345		
Handphone Telefon bimbit Belgium(+32) ~ Email Address	12345		
Handphone Telefon bimbit Belgium(+32) ~ Email Address	12345		
Email Address Alamat emel	12345		

Re-apply for New Inheritance Certificate (for the same deceased with a ^{Return to Contents} different set of facts)

		B. Deceased Person		Complete Incomplete	ונ		Blk/House No. No. Blok/No. Rumah	Level No. No. Aras	Unit. No. No. Unit
24	Fill in all Applicant details . For Applicants using	D. Beneficiaries	S	Full Name (as per ID No.)			94	99	99
	SYCPass, all fields are			Maliha Maliha Nisar			Street Name Nama Jalan		
	editable and can be updated.			Full Name to be Printed on Inheritance Certificate Nama Penuh untuk dicetak di Sijil Warisan			PUNGGOL CENTRAL		
				TAN MING HENG TERENCE			Building Name (Optional)		
						1	Nama Bangunan (Jika ada)		
				Relationship with Deceased Hubungan dengan si mati	Date of Birth Tarikh Lahir		PARC CENTROS		
				Please Select 🗸					
				ID Type Jenis ID	ID No. (?) No. Kad Pengenalan.		Contact Details Handphone		
				PASSPORT ~	A1234567B		Telefon bimbit		
				Please upload the supporting documents			Singapore(+65) ~	56788765	
				Drag and drop your document here		Choose File	Email Address Alamat emel		
				Up to a maximum file size of 10MB. File type must be contain invalid characters # % & * : < > ? /{ }.	.pdf, .jpeg,.jpg, .png, .doc,.docx. Fi	lename cannot	nisar.maliha@ncs.com.sg		
				Residential Address					
				Location Lokasi					
				Overseas					
				Postal Code Poskod			Previous: B. Deceased Person		Next: >
				828724	Retrieve Address		• D. Deceased Person	Save as Draft Preview	D. Denencianes 🗸
									39

Re-apply for New Inheritance Certificate (for the same deceased with a Return to Contents different set of facts)

²⁵ To add potential beneficiary, click on **Add Potential Beneficiary.**

C. Potential

26

Add Potentia

Relationship wit Hubungan dengan

Full Name (as pe

Nama Penuh (sepe

Full Name to be Nama Penuh untuk

ID Type

Jenis ID

Beneficiaries

- A pop up box to add potential beneficiary details is displayed. Fill in the required potential beneficiary details.
- 27 Upon filling all mandatory fields, the **Save** button is enabled. Update the potential beneficiary details and click on **Save**.
- Click on the three dots at the end of the row to Edit or Delete an existing potential beneficiary.
- 29 Upon clicking on **Edit**, the Edit potential beneficiary pop up box is displayed.
- 30 Edit the beneficiary details and click on Save.
- 31 On clicking **Delete**, the pop up box for "Reason for deleting potential beneficiary" is displayed. On entering the reason and clicking **Save**, the potential beneficiary's details will be deleted.
- After making all the updates click on **Preview**.

		Delete Potential Beneficiary: JUNAID RAZAQ	×
Complete 🕛 Incomplete		Reason for deleting potential beneficiary	
Please add Potential Beneficiaries in the following table:	Family Relationship Chart	Enter here	
S/N Relationship with Deceased Full Name ID Type	NRIC/ID No.		
Son's Son JUNAID RAZAQ SG PINK	\$2376173Y :		
Add Potential Beneficiary	Edit Delete		0/2000
		Cancel Save	
Previous: B. Applicant 32	29		
Save as Draft Preview	1	Edit Potential Beneficiary	
	5 I	Relationship with Deceased	
Beneficiary ×	-	Hubungan dengan si mati	
Deceased mati			
~		Full Name (as per ID No.) ③ Nama Penuh (seperti di Kad Pengenalan)	
ID No.) 🕐 di Kad Pengenalan)		JUNAID RAZAQ	
		Full Name to be Printed on Inheritance Certificate Nama Penuh untuk dicetak di Sijil Warisan	
rinted on Inheritance Certificate icetak di Sijii Warisan		JUNAID RAZAQ NIZAM	
ĥ		ID Ture	
ID No. ⑦ No. Kad Pengenalan.		ID Type Jenis ID	ID No. ⑦ No. Kad Pengenalan.
✓ Enter Text		SG PINK ¥	S1234567U
27			30
Cancel		Cancel	Save
		•	

Re-apply for New Inheritance Certificate (for the same deceased with a Return to Contents different set of facts)

- 33 Verify all Potential Beneficiary details are accurate on the Preview page.
- 34 Click on Submit.
- 35 Read declaration and tick the checkbox.
- 36 Click on Agree and Proceed.
- 37 Inheritance Application submission screen will display:
 - Status of application
 - Your Case ID
 - Submission Date
 - Your registered email address that to which a copy of your application will be sent
- 38 To download a PDF copy of your application, click on Save as PDF.
- 39 Your application details will be displayed on your Dashboard.

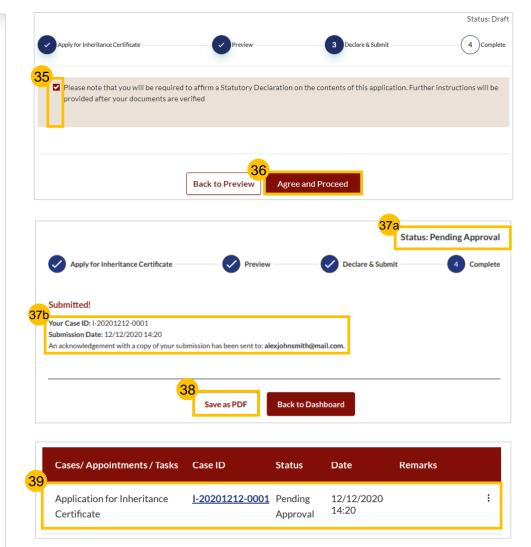
Next steps:

- <u>Statutory Declaration</u>
- <u>'Payment of Inheritance Certificate'</u>

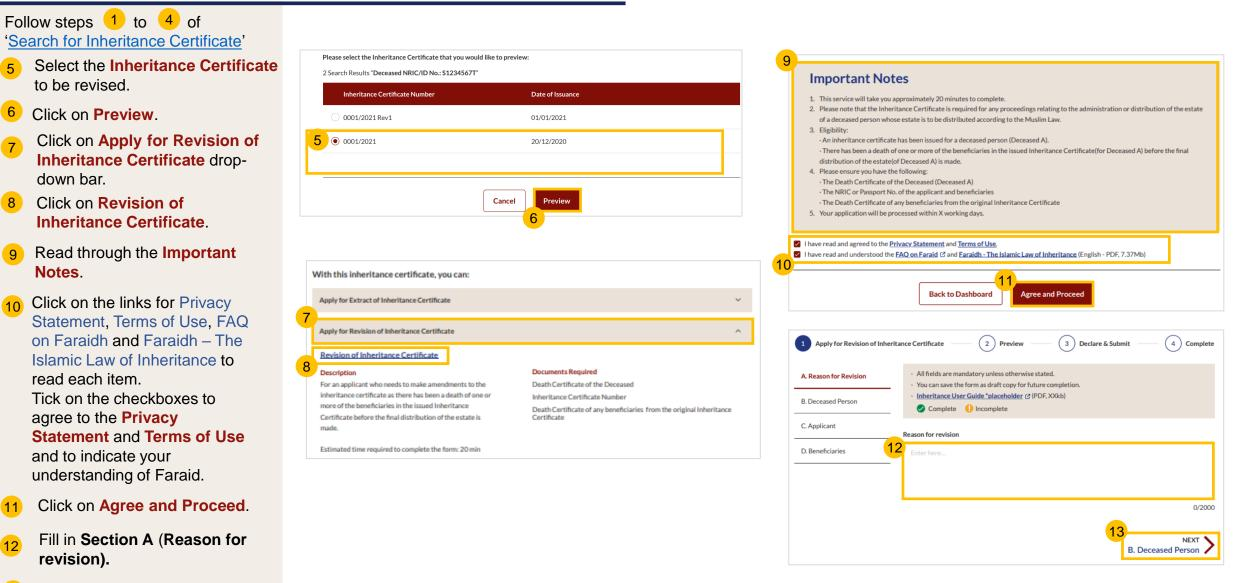
Relationship with Deceased		
Hubungan dengan si mati		
Brother		
Full Name (as per ID No.) Nama Penuh (seperti di Kad Pengenalan)		
PUTRA JAMAL BIN DANISH		
Full Name to be Printed on Inheritance Certificate Nama Penuh untuk dicetak di Sijil Warisan		
PUTRA JAMAL BIN DANISH		
ID Type	ID No.	
Jenis ID	No. Kad Pengenalan.	
SG PINK	S1234567Y	
Potential Female Beneficiaries (Total 1)		
Potential Beneficiary #1		
Relationship with Deceased Hubungan dengan si mati		
Daughter		
Full Name (as per ID No.)		
Nama Penuh (seperti di Kad Pengenalan)		
NOORIYA SIDDIQUI		
Full Name to be Printed on Inheritance Certificate		
Nama Penuh untuk dicetak di Sijil Warisan		
NOORIYA SIDDIQUI		
ID Type Jenis ID	ID No.	
	No. Kad Pengenalan.	
SG PINK	S1234565U	

Back to Edit

Submit



Revision of Inheritance Certificate (Death of beneficiary before final distribution of estate)

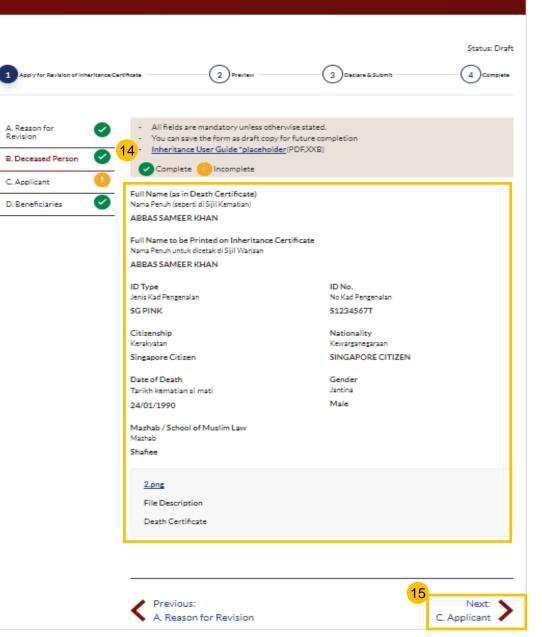


13 Click on NEXT to proceed to Section B (Deceased Person).

14 In the Revision of Inheritance Certificate form, Section B (Deceased Person) details are not editable.

¹⁵ Click on **NEXT** to proceed to **Section C (Applicant)**.

Revision of Inheritance Certificate



16

- 16 Fill in all **Applicant details.** For Applicants SingPass using **SingPass**, greyed out fields cannot be updated as this information is prepopulated from MyInfo. For Applicants using **SYCPass**, All fields are editable and can be updated.
- 17 Based on the "Relationship with deceased" selected from dropdown, the supporting documents required are displayed.
- 18 Refer to the <u>Proof of Relationship</u> table for the mandatory supporting documents required based on your "Relationship with deceased".
- 19 Click Choose File or 'drag and drop' a soft copy to attach supporting documents, You may attach multiple documents but only one file at a time.
 - Click on **NEXT** to proceed to **Section D (Beneficiaries)**.

20

			20	
Previous: B. Deceased Person			Next: D. Beneficiaries	>
	Save as Draft	Preview		

	na Penuh (seperti di Kad Pengenalan)			
1	AN MING HENG TERENCE			
	I Name to be Printed on Inherita na Penuh untuk dicetak di Sijil Warisa			
	AN MING HENG TERENCE	n		
Re	lationship with Deceased		Date of Birth	
Hu	bungan dengan si mati		Tarikh Lahir	
F	Nease Select	v	•	
	Type is ID		ID No. ⊚ No.Kad Pengenala	
	G PINK	÷	59812388A	
_				
Pie	ase upload the supporting docu	ments		
	Drag and drop your document h	ere		Choose File
	to a maximum file size of 10MB. htain invalid characters # % & " : <		.pdf, .jpeg, .jpg, .png	, .doc,.docx. Filename cannot
Re	sidential Address			
	ation			
Lok	asi Local Overseas			
_				
	stal Code kod			
6	52289		Retrieve Add	dress
	t/House No. Blok/No. Rumah	Level No. No. Aras		Unit. No. No. Unit
2	189C	11		112
Str	eet Name			
	na Jalan			
E	BUKIT BATOK STREET 25			
Bu Na	ilding Name (Optional) na Bangunan (Jika ada)			
	ATURE VIEW			
Co	ontact Details			
Ha	ndphone			
	efon bimbit			
E	Selgium(+32) v	12345		
	ail Address matemel			
Ala				

Nama Penuh (seperti di Kad Pengena	lan)			<u> </u>	
Maliha Maliha Nisar			1	6	SYCPa
Full Name to be Printed on Inhe Nama Penuh untuk dicetak di Sijil Wa					
MALIHA NISAR	nsan				
MALIHANISAR					
				- 11	
Relationship with Deceased Hubungan dengan si mati		Date of Birth arikh Lahir			
Please Select.	÷				
Flease Belect.					
ID Type Jenis ID		D No. (9) No. Kad Pengenalan			
PASSPORT	÷				
PASSPORT	Ŷ	A1234567B			
Please upload the supporting do	cuments				
Drag and drop your documer	there		Choose	e File	
Up to a maximum file size of 10N contain invalid characters # % &		pdf, jpeg, jpg, .png, .	doc, docx. Filename can	not	
Desidential Address					_
Location					-
Location Lokasi					-
Location					
Location Lokasi Olocal Overseas					
Location Lokasi					
Location Locasi OLocal Overseas Postal Code		Retrieve Addr	ess		
Location Lokasi Oversess Postal Code Paskod 828724		Retrieve Addr	ess		
Location Lokasi Oversess Postal Code Poskod 828724 Bik/House No.	Level No. No. Aras	Retrieve Add	Unit. No.		
Location Lokasi Oversess Postal Code Postal Code Restod 828724 Bilk/House No. No Biol/No. Rumah	No.Aras	Retrieve Add	Unit. No. No. Unit		
Location Lokasi Oversess Postal Code Poskod 828724 Bilk/House No.		Retrieve Add	Unit. No.		
Location Lokasi Overseas Postal Code Postal Code 828724 Bilk/House No. No. Biok/No. Rumah 94 Street Name	No.Aras	Retrieve Add	Unit. No. No. Unit		
Location Lokasi Overseas Postal Code Paskod 828724 Bilk/House No. No. Biok/No. Rumah 94 Street Name Nama Jalan	No.Aras	Retrieve Add	Unit. No. No. Unit		
Location Lokasi Overseas Postal Code Postal Code 828724 Bilk/House No. No. Biok/No. Rumah 94 Street Name	No.Aras	Retrieve Add	Unit. No. No. Unit		
Location Lokasi Oversess Postal Code Paskod 828724 Bilk/House No. No. Biok/No. Rumah 94 Street Name Nama Jalan PUNGGOL CENTRAL Building Name (Optional)	No.Aras	Retrieve Add	Unit. No. No. Unit		
Location Lokasi Oversess Postal Code Reskod 828724 Bilk/House No. Na. Biok/Na. Rumah 94 Street Name Nama Jalan PUNGGOL CENTRAL Building Name (Optional) Nama Bangunan (Jika ada)	No.Aras	Retrieve Add	Unit. No. No. Unit		
Location Lokasi Oversess Postal Code Paskod 828724 Bilk/House No. No. Biok/No. Rumah 94 Street Name Nama Jalan PUNGGOL CENTRAL Building Name (Optional)	No.Aras	Retrieve Add	Unit. No. No. Unit		
Location Lokasi Oversess Postal Code Reskod 828724 Bilk/House No. Na. Biok/Na. Rumah 94 Street Name Nama Jalan PUNGGOL CENTRAL Building Name (Optional) Nama Bangunan (Jika ada)	No.Aras	Retrieve Add	Unit. No. No. Unit		
Location Lokasi Oversess Postal Code Paskod 828724 Bilk/House No. No. Bick/No. Rumah 94 Street Name Nama Jalan PUNGGOL CENTRAL Building Name (Optional) Nama Bangunan (Jika ada) PARC CENTROS	No.Aras	Retrieve Add	Unit. No. No. Unit		
Location Lotasi Outrass Postal Code Pasied 828724 Bilk/House No. No. Biok/No. Rumah 94 Street Name Nama Jalan PUNGGOL CENTRAL Building Name (Optional) Nama Banguna (Jika ada) PARC CENTROS Contact Details	No.Aras	Retrieve Add	Unit. No. No. Unit		
Location Lokasi Oversess Postal Code Postal Code Reskod S28724 Bilk/House No. No Blok/No. Rumah 94 Street Name Nama Jalan PUNGGOL CENTRAL Building Name (Optional) Nama Bangunan (Jika ada) PARC CENTROS Contact Details Handphone	No.Aras	Retrieve Add	Unit. No. No. Unit		
Location Lokasi Oversess Postal Code Pasked 828724 Bil//House No. No Biol/No. Rumah 94 Street Name Nama Jalan PUNGGOL CENTRAL Building Name (Optional) Nama Bangunan (Jika ada) PARC CENTROS Contact Details Handphone Telefon bimbit	No.Aras 99	Retrieve Add	Unit. No. No. Unit		
Location Lokasi Oversess Postal Code Postal Code Reskod S28724 Bilk/House No. No Blok/No. Rumah 94 Street Name Nama Jalan PUNGGOL CENTRAL Building Name (Optional) Nama Bangunan (Jika ada) PARC CENTROS Contact Details Handphone	No.Aras	Retrieve Add	Unit. No. No. Unit		
Location Lokasi Oversess Postal Code Peskod 228724 Bil//House No. No. Biok/No. Rumah 94 Street Name Nama Jalan PUNGGOL CENTRAL Building Name (Optional) Nama Bangunan (Jika ada) PARC CENTROS Contact Details Handphone Telefon bimbit Singasore(+65) v Email Address	No.Aras 99	Retrieve Add	Unit. No. No. Unit		
Location Lokasi Oversess Postal Code Paskod S28724 Bik/House No. Na. Biok/Na. Rumah 94 Street Name Nama Jalan PUNGGOL CENTRAL Building Name (Optional) Nama Bangunan (/Ra ada) PARC CENTROS Contact Details Handphone Telefon bimbit Singapore(+65) v	No.Aras 99	Retrieve Add	Unit. No. No. Unit		


D. Beneficiari

Poturn to Contents

D. Beneficiaries

- 21 To mark an existing Beneficiary as passed away, click on the three dots and select Edit.
- 22 Tick the checkbox if beneficiary has passed away. Click on **Save**.
- 23 Click on Add Potential Beneficiary to add potential beneficiaries for the deceased beneficiary that has passed away. Alternatively, tick the checkbox if there are no potential beneficiaries.
- Fill in the required potential beneficiary details.
- 25 Click on Save.
- 26 Successfully added Potential Beneficiary will be displayed.
- 27 Click on **Preview**.

Please	e select the name of the be	neficiary who has passed away:	E	amily Relations	hip Chart
s/N	Relationship with Deceased	Full Name	ID Type	NRIC/ID No.	21a
1	Son	JUNAID RAZAQ	SG PINK	S1234567U	1
2	Daughter	FARISA FATEHI	SG PINK	Edit	21b
3	Son	ABDUL RAZAQ	SG PINK	S1234567H	÷
4	Son	YOUSUF AMAR	SG PINK	S1234578T	:
5	Daughter	AISHAH AHMAD	SG PINK	G1234567T	:
6	Daughter	NORIYA ANWAR	SG PINK	T1234567Y	:
7	Son	ABBAS SAMAR KHAN	SG PINK	\$1234567Y	:
8	Daughter	<u>MASITA QAMAR</u> UZMAN	SG BLUE	S1234567K	:



Edit Potential Beneficiary		×
Relationship with Deceased Hubungan dengan si mati		
Daughter		
Full Name (as per ID No.) Nama Penuh (seperti di Kad Pengenalan)		
FARISA FATEHI		
Full Name to be Printed on Inheritar		
Nama Penuh untuk dicetak di Sijil Warisar FARISA FATEHI	1	
FARISAFALEHI		
ID Type	ID No.	
Jenis ID	No. Kad Pengenalan.	
SG PINK	T1234567I	
Beneficiary has passed away		
Concincially has passed away		
	<mark>22b</mark>	
	Cancel Save	
Add Potential Beneficiary	×	
Add Potential Denencially		
Relationship with Deceased Hubungan dengan si mati		
	v l	
Full Name (as per ID No.) 💿		
Nama Penuh (seperti di Kad Pengenalan)		
Enter Text		
Full Name to be Printed on Inheritance Nama Penuh untuk dicetak di Sijil Warisan	Certificate	
Enter Text		
	1	
ID Type	ID No. ()	
Jenis ID	No. Kad Pengenalan.	
	♥ Enter Text	
	Cancel Save 26	

22

- 28 Verify all details under all sections are accurate on the Preview page.
- 29 Click Submit.
- 30 Read declaration and tick the checkbox.
- 31 Click on Agree and Proceed.
- 32 Inheritance Application submission screen will display:
 - · Status of application
 - · Your Case ID
 - Submission Date
 - Your registered email address to which a copy of your application will be sent
- 33 To download a PDF copy of your application, click on **Save** as PDF.
- 34 Your application details will be displayed on your Dashboard.

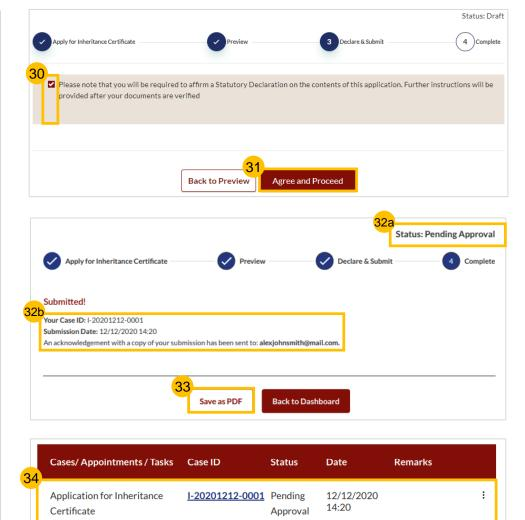
Next steps:

- <u>Statutory Declaration</u>
- <u>'Payment of Inheritance Certificate'</u>

Relationship with Deceased Hubungan dengan si mati		
Brother		
Full Name (as per ID No.) Nama Penuh (seperti di Kad Pengenalan)		
PUTRA JAMAL BIN DANISH		
Full Name to be Printed on Inheritance Certificate Nama Penuh untuk dicetak di Sijil Warisan		
PUTRA JAMAL BIN DANISH		
ID Type Jenis ID	ID No. No. Kad Pengenalan.	
SG PINK	S1234567Y	
Potential Beneficiary #1		
Relationship with Deceased		
Hubungan dengan si mati		
Daughter		
Full Name (as per ID No.) Nama Penuh (seperti di Kad Pengenalan)		
NOORIYA SIDDIQUI		
Full Name to be Printed on Inheritance Certificate Nama Penuh untuk dicetak di Sijil Warisan		
NOORIYA SIDDIQUI		
ID Type Jenis ID	ID No. No. Kad Pengenalan.	
Senis (D	S1234565U	

Back to Edit

Submi



Supporting Documents for Proof of Relationship

Relationship	Supporting Document for Proof of Relationship	Return to Contents
Husband/Wife	Marriage certificate	<u>Return to Contents</u>
	If Applicant is a foreigner, he/she is to produce Passport bearing the same ID number as in his/her IC application	
	If the Marriage Certificate produced is issued by a foreign authority, it is to be endorsed by a relevant authority.	
Son/Daughter	Applicant's birth certificate showing deceased as mother/father	
	If Applicant is a foreigner, he/she is to produce Passport bearing the same ID number as in his/her IC application	
Father/Mother	Deceased's birth certificate showing Applicant as mother/father	
	If Applicant is a foreigner, he/she is to produce Passport bearing the same ID number as in his/her IC application	
Brother/Sister	Applicant's and deceased's birth certificates showing they share the same parents/mother/father	
	Parent's marriage cert	
	If Applicant is a foreigner, he/she is to produce Passport bearing the same ID number as in his/her IC application	
Consanguine Brother- Half-brother (same father)/Consanguine Sister -	Applicant's and deceased's birth certificates showing they share the same parents/mother/father	
Half-sister (same father)	Parent's marriage cert	
	If Applicant is a foreigner, he/she is to produce Passport bearing the same ID number as in his/her IC application	
Uterine Brother - Half-brother (same mother)/Uterine Sister- Half-sister	Applicant's and deceased's birth certificates showing they share the same parents/mother/father	
(same mother)	Parent's marriage cert	
	If Applicant is a foreigner, he/she is to produce Passport bearing the same ID number as in his/her IC application	
Son's Son/Son's Daughter	Applicant's birth certificate	
	Applicant's parent's (the deceased's son) death certificate if said son is not listed as a beneficiary	
	If Applicant is a foreigner, he/she is to produce Passport bearing the same ID number as in his/her IC application	
Father's Father/Father's Mother	Deceased's birth certificate showing Applicant's child as his/her father/mother	
	Deceased's parent's (mother/father) death certificate if said person is not listed as beneficiary	
	If Applicant is a foreigner, he/she is to produce Passport bearing the same ID number as in his/her IC application	
Mother's Mother	Deceased's birth certificate showing Applicant's child as his/her father/mother	
	Deceased's parent's (mother/father) death certificate if said person is not listed as beneficiary	
	If Applicant is a foreigner, he/she is to produce Passport bearing the same ID number as in his/her IC application	
Uncle (father's brother)	Applicant's birth certificate showing same parents/father with the deceased's father	
	Deceased's father's death certificate if said person is not listed as beneficiary	
	If Applicant is a foreigner, he/she is to produce Passport bearing the same ID number as in his/her IC application	
Consanguine Uncle - Half uncle (same grandfather)	Applicant's birth certificate showing same parents/father with the deceased's father	
	Deceased's father's death certificate if said person is not listed as beneficiary	
	If Applicant is a foreigner, he/she is to produce Passport bearing the same ID number as in his/her IC application	
Nephew (brother's son)	Applicant's birth certificate	
	Death certificate of Applicant's father	
	Deceased's birth certificate showing Applicant's father as a sibling If Applicant is a faction of the fact in the result of the second ID symptom on in his /her IC combination	
	If Applicant is a foreigner, he/she is to produce Passport bearing the same ID number as in his/her IC application	
Consanguine Nephew - Half-brother (same father)'s son	Applicant's birth certificate Death participate of Applicant's fother	
	Death certificate of Applicant's father Decease of 's bitth certificate changing Applicant's father as a sibling	
	 Deceased's birth certificate showing Applicant's father as a sibling If Applicant is a foreigner, he/she is to produce Passport bearing the same ID number as in his/her IC application 	
Mala Causia		
Male Cousin	Applicant's Birth Cert (showing father is Deceased's father's full brother) Applicant's father's Dirth cort	
	 Applicant's father's Birth cert Deceased's father's birth cert 	
	Deceased's Birth Cert Deceased's Birth Cert	
Concensuine Male Courin, Helf courin (course strendfather)		
Consanguine Male Cousin - Half cousin (same grandfather)	 Applicant's Birth Cert (showing father is Deceased's father's consanguine brother) Applicant's father's Birth cert 	
	 Deceased's father's birth cert Deceased's Birth Cert 	49
		-5

Statutory Declaration

Statutory Declaration

New Applications/ Re-applications/ Revision of Inheritance Certificate must be approved first before the Statutory Declaration is required.

- In the 'What I need to do' section on your Dashboard, click on the Case ID or click on the three dots at the end of the row and click on the Edit option of the task.
- 2 Read through the **Important Notes**.
- Click on the Statutory Declaration link. The Statutory Declaration will be downloaded in Word document.
 - For iOS users (i.e. those using Apple devices) – please select Download and open the file in Microsoft Word to view the complete list of potential beneficiaries in the Annex.

Fill in any additional required information.

Print and affirm the Statutory Declaration. Scan a copy of the affirmed Statutory Declaration.

Complete all the tasks in the Pre-Requisites and tick the checkbox once you are ready to proceed..

Click on Agree and Proceed.

What I need to do... - 1 items



Statutory Declaration

Important Notes



I have downloaded a template of the Statutory Declaration (DOCX). [For iOS users (eg. those using iPhone, iPad or MacBook devices), i lease select "Download" and open the downloaded file in Microsoft Word application for the complete list of potential beneficiaries to i e viewable in the Annex.]

5

Agree and Proceed

I have included the additional information mentioned in SYC Officer's remarks (if applicable).

Back to Dashboard

- I have printed and affirmed the Statutory Declaration before a Commissioner for Oaths.
- I have a scanned copy of the affirmed Statutory Declaration.

1. This service will take you approximately 5 minutes to complete.

2. This service is not available at the Court Registry.

3. Your declaration will be processed within 3 working days.

Statutory Declaration

- 6 Click on Choose File or 'drag and drop' a soft copy of your document to upload the affirmed Statutory Declaration.
- 7 Select the **Type of Document** in the dropdown menu.
- 8 Click on **Preview**.
- 9 Click on Submit.
- 10 Statutory Declaration submission screen will display:
 - Status of application
 - Your Case ID
 - Submission Date
 - Your registered email address to which an acknowledgement email will be sent.
- 1 Click on **Back to Dashboard**.
- 12 Your application details will be displayed on your Dashboard.

Next steps:

• Payment of Inheritance Certificate

Statutory Declaration	2 Preview	(3)Complete	X Statutory Declaration.pdf Type of Document				
All fields are mandatory unless otherwise stated. You can save the form as draft copy for future con Please ensure that you have completed, printed a		Commissioner for Oaths.	Select				
load the affirmed Statutory Declaration			Statutory Declaration	2 Prev	iew		3 Comple
ase upload the affirmed Statutory Declaration			Before submission, please verify all t	he details in the completed form are accu	irate.		
Drag and drop your document here		6 Choose File	Upload the affirmed Statutory	Declaration:			
to a maximum file size of 10MB. File type must be .p	df, .jpeg, .png, Filename cannot contain invalid ch	aracters # % & * : < > ? /{ }.	2612 4.png File Description Statutory Declaration for Inheritan	ce Certificate			
	8 Preview			Back to Eu.	ıbmit		
		10a Status: Pending Approval	Divorce	Inheritance		Oth	ners
Statutory Declaration	Preview & Submit	Complete	Ongoing Application	Create New Application			
bmitted!			Completed Application	Case/ Appointments/ Tasks Case ID	Status	Date	Remarks
Ir Case Reference No: I-2021-000295	_			New Inheritance Certificate <u>NA</u>	Draft	25/03/2021	÷
mission Date: 25/03/2021 11:56:06 acknowledgement has been sent to: nisar.maliha@nc	s.com.sg						
1	Back to Dashboard						

Payment for Inheritance Certificate

Payment for Inheritance Certificate

The Statutory Declaration must be accepted first before payment is required.

- In the 'What I need to do' section on your Dashboard, click on the Case ID or the three dots and then click on the Make Payment option.
- 2 Read through Important Notes.
- 3 Read the **Privacy Statement** and **Terms of Use** and tick the checkbox.
- 4 Click on Agree and Proceed.

What I need to do... - 1 items



INHERITANCE E-SERVICES / PAYMENT FOR INHERITANCE CERTIFICATE

Application for Inheritance Certificate

Important Notes

2

3

This service will take you approximately 20 minutes to complete.
 Payment of \$34 by PayNow or eNETS / Credit Card must be made within 14 calendar days of the approval email.
 If payment is not made within 14 calendar days, your application will be deemed expired. You may be required to re-submit your application.
 I have read and agree to the Privacy Statement and Terms of Use
 Back to Dashboard
 Agree and Proceed

Payment for Inheritance Certificate

INHERITANCE E-SERVICES / PAYMENT FOR INHERITANCE CERTIFICATE

Payment for Inheritance Certificate

- 5 Select PayNow or eNETS/Credit Card to make payment.
- 6 If **PayNow** is selected, the QR code will be displayed onscreen for 15 seconds. Select the button again to refresh the QR Code. Scan the QR Code and make the payment using your application. Click **Verify Payment** to complete.
- 7 If eNETS/Credit Card is selected, the page will expand and display the Card Payment fields.
- 8 Enter the card details and click **Submit** to make the payment.
- 9 Upon clicking submit, you will be redirected to the payment OTP screen.
- 10 Enter the OTP received from the bank on your registered mobile number and click **Submit/Ok**. After the payment is complete, click on **Verify Payment**.

	Cara Pembayaran PayNow Pay
Case ID: I-20201212-0001 Status: Pending Applicant's Action	Payment Methods
1 Make Payment 2 Complete	
Please note that payment will be made to Ministry of Culture, Community & Youth (UEN: XXXXXXXXXXXX).	8a Name on Card
Payment Reference Number Bahasa Melayu	Card Number
2020-123456123456	CVV/CVV2
Type of Fee	Expiry Date
Bahasa Melayu Payment for Inheritance Certificate	Email (Optional)
Payment Amount (SGD) Bahasa Melayu	86
5 ^{\$34,00}	1. Please check that the recipient is Min
Payment Mode Bahasa Melayu	2. Ensure that your internet banking acc
PayNow ORETS / Credit Card	3. PayNow participating banks: DBS/PO
 Please check the tecipient is Ministry of Culture, Community & Youth (UEN: XXXXXXXXXXX). Ensure that your internet banking account is linked to Paynow. 	
3. PayNow participating banks: DBS/POSB, UOB, OCBC, Citibank, HSBC, Maybank, Standard Chartered, BOC and ICBC.	
10	
Cancel Verify Payment	

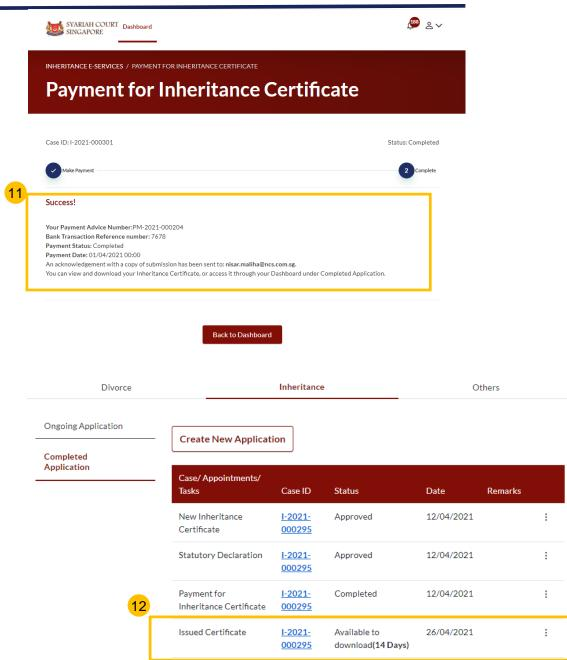
Payment	t Methods	
T aymen	I Methous	
		• VISA ()
<mark>8</mark> 8	Name on Card	
	Card Number	
	CVV/CVV2	
	Expiry Date	Month V Year V
	Email	
	(Optional) 8b	Submit Cancel
		try of Culture, Community & Youth (UEN: T12GA0001CCCY). unt is linked to Paynow.
		B. UOB, OCBC, Citibank, HSBC, Maybank, Standard Chartered, BOC and ICBC.
	-	
		Cancel

Payment for Inheritance Certificate - Successful

11 On successful payment, the **Payment Submission Screen** will display:

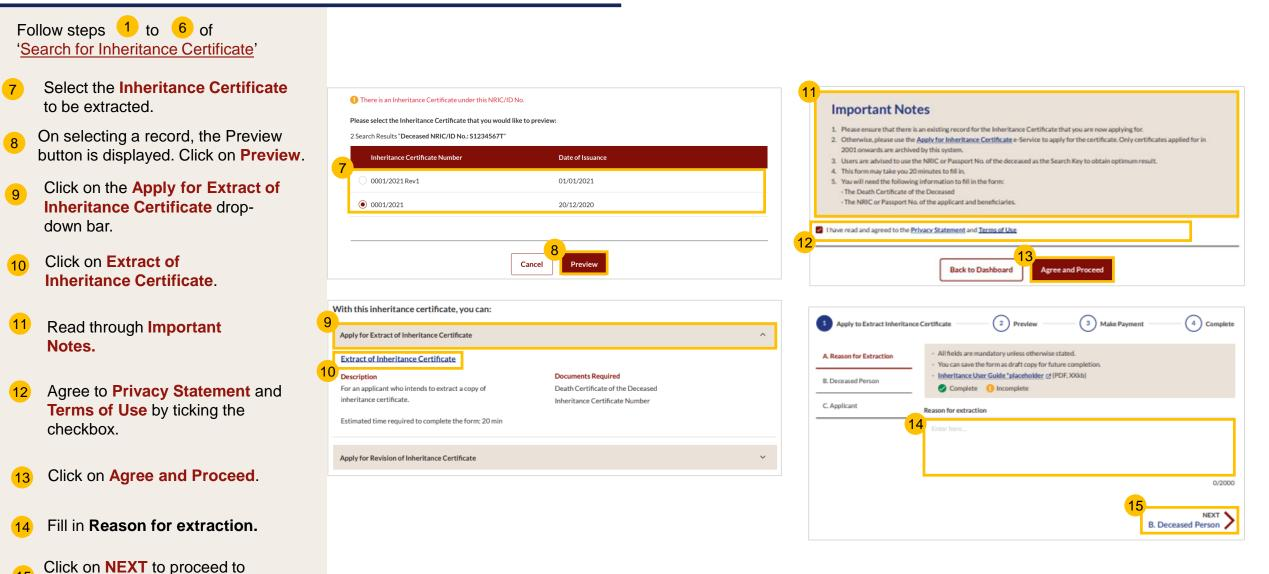
- Payment Advice Number
- Bank Transaction Reference number
- Payment Status
- · Payment Date
- Your registered email address to which a copy of your submission will be sent.
- After successful payment, navigate to Completed Application in your Dashboard to access the Inheritance Certificate.

Note: It may take 1 to 2 minutes to generate the Inheritance Certificate.



Extract of Inheritance Certificate

Extract of Inheritance Certificate



¹⁵ Section B (Deceased Person)

Extract of Inheritance Certificate

- Verify Deceased Person's 16 details and potential beneficiaries' details
- 17 Click on **NEXT** to proceed to Section C (Applicant)
- Fill in Applicant's details. 18
- Preview button will be enabled 19 when all mandatory fields are filled. Click on **Preview**.
- Verify information in Sections A, 20 B and C.
- Click on Make Payment. 21

Follow steps 5 to 12 of 'Payment for Inheritance Certificate'

For Applicants using **SingPass**, greyed out fields cannot be updated as this information is prepopulated from MyInfo. For Applicants using SYCPass, all fields are editable and can be updated

Apply for Extract of Inheritance Cert	ificate (2 Preview	3 Declare & Submit	4 Complete
A. Reason for Extraction	- You can save the	idatory unless otherwis form as draft copy for fi r Guide *placeholder(Pl	uture completion	
B. Deceased Person	Complete		DF,XXB)	
C. Applicant	Complete	meompiete		
	Full Name (as in Death Nama Penuh (seperti di Si			
	ABBAS SAMEER KHA			
	Full Name to be Printe Nama Penuh untuk diceta		hcate	
	ABBAS SAMEER KHA			
	ID Type		ID No.	
	Jenis Kad Pengenalan		No Kad Pengenalan	
	SG PINK		\$1234567T	
	Citizenship		Nationality	
	Kerakyatan		Kewarganegaraan	
	Singapore Citizen		SINGAPORE CITIZEN	
	Date of Death		Gender	
	Tarikh kematian si mati		Jantina	
	24/01/1990		Male	
	Mazhab / School of Mu Mazhab	uslim Law		
	Shafiee			
	2.png			
	File Description			
	Death Certificate			
16				
			17	
	Previous:		_	Next:
	A. Reason for	Extraction		C. Applicant 🧹

C. Applicant

Nama Penuh (seperti di Kad Pengenalan) Maliha Maliha Nisar	
Full Name to be Printed on Inheritance Certifica Nama Penuh untuk dicetak di Sijil Warisan	ate
MALIHA NISAR	
Relationship with Deceased Hubungan dengan si mati	Date of Birth Tariha Lahir
	Extract of Inheritance Certificate
ID Type Jenis ID	
Residential Address Location Locasi	Status: D Apply for Extract of Inheritance Certificate 2 Preview 3 Declare & Submit 4 Compl
Overseas	20
Postal Code Poskod	A Reason for Extraction Before submission, please verify all the details in the completed form are accurate.
828724	B. Deceased Person Reason For Extraction Reason For Extraction
Bik/House No. Level No. No. Biok/No. Rumah No. Aras	C. Applicant C. Applicant C. Applicant
94 99	
Street Name Nama Jalan	Next: B. Deceased Person
PUNGGOL CENTRAL	21
Building Name (Optional) Nama Bangunan (Jika ada)	Back to Edit
PARC CENTROS	
Contact Details Handphone	
Telefon bimbit	
Singapore(+65) - 5678876	
Email Address Alamat emel	
nisar.maliha@ncs.com.sg	
Previous:	

Download Inheritance Certificate

Download Inheritance Certificate


Payment must be completed for the Inheritance Certificate to be issued.

- 1 The issued Inheritance Certificate is available for download in your Dashboard in Completed Application.
- 2 The number of days for which the issued Inheritance Certificate is available for download is displayed in brackets and the last date of download is seen in **Date**.
- 3 After **14 days**, the issued Inheritance Certificate will no longer be available for download.

Divorce		Inheritance		Ot	hers	
Ongoing Application	Create New Applicat	ion				
Completed Application	Case/ Appointments/ Tasks	Case ID	Status	Date	Remarks	
	New Inheritance Certificate	<u>I-2021-</u> 000295	Approved	12/04/2021		:
	Statutory Declaration	<u>I-2021-</u> 000295	Approved	12/04/2021		:
1	Payment for Inheritance Certificate	<u>I-2021-</u> 000295	Completed	12/04/2021		:
	Issued Certificate	<u>I-2021-</u> 000295	Available to download (14 Days)	26/04/2021		:
	New Inheritance Certificate	<u>I-2021-</u> 000301	Approved	01/04/2021		:
	Statutory Declaration	<u>I-2021-</u> 000301	Approved	01/04/2021		:
	Payment for Inheritance Certificate	<u>I-2021-</u> 000301	Pending Payment	01/04/2021		:
	Issued Certificate	<u>I-2021-</u> 000301	Available to 2 downloa <mark>d(3 Days)</mark>	15/04/2021		:

Dashboard

Dashboard



2

Dashboard has 3 tabs:

- Divorce a.)
- Inheritance b)
- C) Others
- In the Inheritance tab, there are 2 sections:
- 1. Ongoing Applications
- 2. Completed Applications
- All cases in progress are 3 displayed under Ongoing Applications and completed cases are displayed under **Completed Applications.**

To navigate across the 4 section, click on the vertical tabs.

For both Ongoing and Completed 5 Applications, the Application Type, Case ID (generated only after submission of application), Status, Due Date and Remarks from the SYC Officer (if any) can be viewed in the Dashboard.

DASHBOARD / DASHBOARD

DASHBOARD

Assalamualaikum!

Welcome Maliha Nisar, & Update My Particulars

This is your personalised portal where you can view your transactions, correspondence, and details with Syariah Court.

What I need to do... - 0 items

4

3b

Ongoing

Applicatio

Complete Applicatio

Category	Case/ Appointments/ Tasks	Case ID	Status	Date

You have no case/appointment in the records

Notes: Drafts that are stored for more than 6 months will be automatically de-activated. All edits previously made to the drafts will not be retained. Therefore please submit the case forms as soon as possible.

Divorce	Int	neritance		Others	:
on	Create New Application]			5
ed on	Case/ Appointments/ Tasks	Case ID	Status	Date Re	marks
	New Inheritance Certificate	NA	Draft	22/03/2021	:
	Extraction of Inheritance Certificate	NA	Draft	18/03/2021	:
	Payment for Inheritance Certificate	NA	Pending Payment	18/03/2021	:
	Revision of Inheritance Certificate	<u>1-2021-</u> 000073	Pending Approval	12/03/2021	:
	New Inheritance Certificate	<u>1-2021-</u> 000007	Pending Approval	25/02/2021	÷
	New Inheritance Certificate	<u>1-2021-</u> 000006	Pending Approval	19/02/2021	÷
	New Inheritance Certificate	<u>1-2021-</u> 000032	Pending Approval	03/02/2021	:
	Extraction of Inheritance Certificate	<u>I-2021-</u> 000018	Pending Approval	29/01/2021	÷

DASHBOARD / DASHBOARD

DASHBOARD

Assalamualaikum!

Welcome Maliha Nisar, & Update My Particulars

This is your personalised portal where you can view your transactions, correspondence, and details with Syariah Court.

What I need to do... - 0 items

Category	Case/ Appointments/ Tasks	Case ID	Status	Date	
You have no case/appointment in the records					

Notes: Drafts that are stored for more than 6 months will be automatically de-activated. All edits previously made to the drafts will not be retained. Therefore please submit the case forms as soon as possible.

Divorce		Inheritance			Others	
Ongoing Application	Create New Applicatio	'n				5
Application	Case/ Appointments/ Tasks	Case ID	Status	Date	Remarks	
	New Inheritance Certificate	<u>1-2021-</u> 000075	Approved	06/04/2021		1
	Statutory Declaration	<u>1-2021-</u> 000075	Approved	06/04/2021		1
	Payment for Inheritance Certificate	<u>1-2021-</u> 000075	Completed	06/04/2021		+
	New Inheritance Certificate	<u>1-2021-</u> 000074	Approved	05/04/2021		1
	Statutory Declaration	<u>1-2021-</u> 000074	Approved	05/04/2021		1
	Payment for Inheritance Certificate	<u>1-2021-</u> 000074	Completed	05/04/2021		1
	Extraction of Inheritance Certificate	<u>1-2021-</u> 000159	Approved	05/04/2021		÷
	Payment for Inheritance Certificate	<u>1-2021-</u> 000159	Completed	05/04/2021		÷
	New Inheritance Certificate	<u>I-2021-</u> 000122	Approved	23/03/2021		
						03

View Draft Applications

View Draft Applications

1 <u>To save incomplete applications:</u>

Click on Save as Draft.

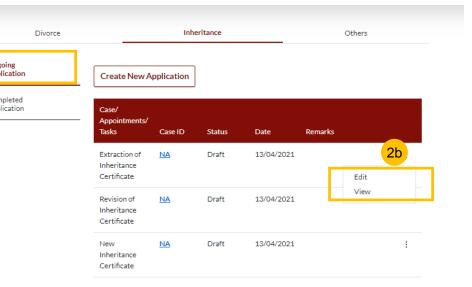
2 <u>To edit draft applications:</u>

On your Dashboard, go to Ongoing Applications of the Inheritance Tab, click on the three dots at the end of the Draft on the Dashboard.

Click on Edit.

Drafts that are stored for more than 6 months will be automatically de-activated.

			Status: Draft
Apply for Inheritance Certificate	2 Preview	3 Declare & Submit	(4) Complete
pplication • You d	Ids are mandatory unless other an save the form as draft copy fo Itance User Guide "placeholder omplete Incomplete	r future completion.	
	(as in Death Certificate)		
Bahasa Mala D. Potential Beneficiaries Mike Alvar	nju.		
ID Type Betwas Mail NRIC (CIT)		NRIC/ID No. Bahasa Melayu 512345677	
Citizenshi Italama Melo	2 1914	Nationality Bahasa Melaya	
Select		~ SINGAPOREAN	
Date of De Rationa Male		Gender Bahasa Melayu	
C3 1	2/12/2018	Male	÷
Marhab/5 Bahma Mel	ichool of Muslim Law 🕲		
Shufee			
Please upl	oad the Deceased's Death Cert	ificate	
			Choose File
Up to a ma characters	simum file size of 10MB. File typ #16.6.*: < >1/[],	e must be pdf, jpeg, png, doc, Filenam	e cannot contain invalid
	ath Certificate.odf e of Document		
.5	elect	-	
	nous eason for New Applicatio		



Check Notifications

Check Notifications

- 1 Click on **Bell** icon on dashboard header to view pending notifications.
- 2 You will be directed to the **Notification page** that displays all notifications, both Read and Unread.
- 3 Click on **Unread** tab to view unread notifications only. Unread Notifications are marked with a red dot.
- Click on the Notification. The Notification pop up will appear and display the Notification. The Notification will be marked as Read in the Notification Page.
- 5 Click on **Read** tab to view Read notifications only.

3	All (85)	Unread (82)	Read (3)	
	Notifi ations			Date
	Pending Affirmed Statutory	Declaration: Application for Inhe	ritance Certificate <u>(I-2021-000076)</u>	26/02/2021 19:04:40
	• <u>Rejected: Application for In</u>	heritance Certificate (I-2021-000)		26/02/2021 19:05:00
	All (85)	Unread (82)	5 Read (3)	
	Notifications			Date
	Pending Approval: Inheritance	Certificate application (I-2021-	<u>000076)</u>	26/02/2021 18:46:50
	Pending Approval: Inheritance	Certificate application (I-2021-	<u>000076)</u>	26/02/2021 18:48:45
	Pending Affirmed Statutory De	eclaration: Application for Inher	<u>itance Certificate (I-2021-000076)</u>	26/02/2021 19:04:15

	DTIFICATION	ION		
2	All (85)	Unread (82)	Read (3)	
N	Notifications			Date
	Pending Approval: Inherit	ance Certificate application (I-2021)	<u>-000076)</u>	26/02/2021 18:46:50
	Pending Approval: Inherit	ance Certificate application (I-2021)	000076)	26/02/2021 18:48:45
	Pending Affirmed Statuto	ry Declaration: Application for Inher	itance Certificate (I-2021-000076)	26/02/2021 19:04:15
lejecte		ry Declaration: Application for Inher	itance Certificate (I-2021-000076) cate (I-2021-000076)	26/02/2021
	d: Application for			
ear Malił our Appli	d: Application for	Inheritance Certific		;
ear Malil our Appli gfgd hould yo	d: Application for ha Nisar, ication for Inheritance u have any query on t	Inheritance Certific	cate (I-2021-000076) 176) is rejected for the followir us at mccy_syariah@mccy.gov) Ig reasons:
ear Malil our Appli gfgd hould yo	d: Application for ha Nisar, ication for Inheritance u have any query on t details, please log in	Inheritance Certific Certificate (I-2021-0000 the above, please email (cate (I-2021-000076) 176) is rejected for the followir us at mccy_syariah@mccy.gov) Ig reasons:
ear Malif our Appli gfgd hould yo 371. For hank you	d: Application for ha Nisar, ication for Inheritance u have any query on t details, please log in	Inheritance Certific Certificate (I-2021-0000 the above, please email (cate (I-2021-000076) 176) is rejected for the followir us at mccy_syariah@mccy.gov) Ig reasons:
bear Malil our Appli gfgd hould yo 371. For hank you yariah Co	d: Application for ha Nisar, ication for Inheritance u have any query on t details, please log in u. ourt Singapore	Inheritance Certific Certificate (I-2021-0000 the above, please email (cate (I-2021-000076) 176) is rejected for the followir us at mccy_syariah@mccy.gov yariahcourt.gov.sg.) Ig reasons:

View Pending Tasks/What I Need To Do

View Pending Tasks/What I need to do

- The **number** next to **What I need to do** header shows the number of outstanding items that require your action.
- 2 The **Status** column shows the status of your applications as well as pending tasks that require your action.
- For applications with the status Returned as Incomplete or Pending Statutory Declaration, click on the three dots to Edit.
 Click on the CaseID to View applications
- For application with the status Pending Payment, click on the three dots to Make Payment.

Click on the CaseID to View payment details.

The date column displays the **Due Date** for the task. After the due date, the task and the case will expire. You will have to re-apply to proceed.

What I need	to do 1 items		2			
Category	Case/ Appointments/ Ta	sks C	Case ID	Status	Date	
Inheritance	Revised Inheritance Cer	tificate <u>I-</u>	-2021-000315	Returned As Incomplete	19/04/2021	:

Notes: Drafts that are stored for more than 6 months will be automatically de-activated. All edits previously made to the drafts will not be retained. Therefore please submit the case forms as soon as possible.

What I need to do... - 1 items

Category	Case/ Appointments/ Tasks 3b	Case ID	Status	Date	
Inheritance	Revised Inheritance Certificate	<u>I-2021-000315</u>	Pending Statutory Declaration	3a ^{19/04/2021}	:
Notes: Drafts th	Edit fts will h				

What I need to do... - 1 items

